**ELEVATOR** 

# <image>

Gen2 Life



# Introducing the new Gen2<sup>®</sup> Life

Wherever you look, whatever the setting, people are in motion. And our goal is for passengers to move and be moved — to enjoy an exceptional experience that supports their daily routines.



#### INDIVIDUAL DESIGN

From rich textures to classical materials, our exclusive packages offer virtually unlimited design flexibility for creating an inviting ambiance.



#### CONNECTED CONVENIENCES

The Gen2 Life elevator puts a highperforming, energy-efficient technology at a tenant's beck and call, while providing information that educates, entertains and directs.



#### PERFORMANCE AND EFFICIENCY

Building from a proven foundation ensures that the new Gen2 Life elevator delivers reliable performance, while providing safety and comfort for passengers.



#### RELIABILITY AND SERVICE

We take pride in our environment — from the crafted spaces inside a structure to the natural world outside of it. That's why the new Gen2 system is designed to maximize energy efficiency. 1–1,6-1,75 M/S

#### MAIN TECHNICAL SPECIFICATIONS

Machine roomless	Yes
Motor type	Gearless wi
Energy regeneration	Regen drive
Traction system	Polyurethar
Energy savings / standby mode	Standard
LED lighting	Standard
Remote Elevator Monitoring REM	Standard

#### UP TO 75 M / UP TO 24 STOPS

4-13 PASSENGERS

ith permanent magnets

e comes standard

ne-coated, stainless-steel flat belts

GEN2 LIFE

-

1 1 1000

### **Designed to differentiate**



smooth accents, including

rounded corners, handrails,

and optional, matching

ceiling light.



#### **MODERN AMBIANCE**

The modern ambiance package features metallic and glossy textures that bring high-tech style and timeless design together. The palette is enhanced by sharp forms, which are seen in the squared corners, handrails, and optional, matching ceiling light.



# Remarkable design variations

Choose between a wide range of materials and colours. From puristic cabs to high sophistiacated eyecatchers you will find what you are searching for.

NATURAL



STANDARD 🟠 Imitation wood, stone and leather



ADVANCED ightharpoondown 
ightharpoond





STANDARD 🏠 Imitation metal, stone and concrete



ADVANCED  $\bigtriangleup \diamondsuit$ Laminates and stainless steel

#### PREMIUM 公公公

Solid wood for side panels and glossy colours for rear panel



#### PREMIUM 公公公

Quality metals for side panels and glossy colours for rear panel

GEN2 LIFE

# Design that evokes

The distinctive interior design you choose to accent your building will impact how tenants connect with the space. From rich textures to classical materials, our exclusive packages offer virtually unlimited design flexibility for creating an inviting ambiance.

3. 2

\* () .

Mr.

OTTO

#### Exclusive and inspired

As part of its exclusive new design, the Gen2 elevator features stunning, indirect LED lighting along the four corners of the carles well as the operating panel. This high-end flair helps enhance your custom design and create a relaxed, welcoming space.

## **Connected convenience**

Every day we connect to information, ideas and each other. When technology enhances our ability to do so, the daily routine becomes more meaningful. The Gen2 Life elevator puts a high-performing, energy-efficient technology at a tenant's beck and call, while providing information that educates, entertains and directs. Together, these connected conveniences create an upscale, concierge-like experience that keeps everyone productive and on the move.

> ECALL eCall™ smartphone application puts the Gen2 Life elevator at the tenant's disposal.

ONECALL OneCall™ destination entry keypad makes moving from floor

to floor simpler.



### **Connected convenience**





#### eVIEW

The in-car display presents passengers with information, entertainment and community announcements. Activated with Otis® Service, the eView in-car display can be remotely customized from any computer, tablet or mobile device using the eService customer portal. eView is also the first to offer a direct visual link to an OTISLINE® customer service representative.

#### ONECALL

This destination entry keypad reduces hall and floor calls to the push of a single button. The wall-mounted, ergonomic design makes viewing and selection easier. The keypad also provides accessibility functions such as extended door times and floor announcements.



#### eCALL

This smartphone application allows tenants to call the elevator remotely, as they approach, using simple drag and drop functionality. Activated with Otis Service, eCall user accounts can be created and managed through the eService customer portal.

### Leading-edge technology comes standard



+

+

+

#### COMFORT AND SILENCE

Flexible belts make our machine up to 80% smaller and up to 50% more efficient than conventional geared machines.

#### PERFORMANCE

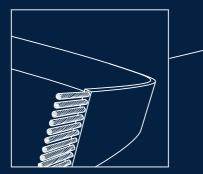
Our patented coated steel belts allow a smooth and quiet ride like never before. No metal-onmetal contacts reduce building vibration and unwanted noises.

#### SAFETY AND RELIABILITY

Pulse from Otis provides constant analysis of the belts to identify wear and repair needs proactively, meaning less inspection downtime and more safety and efficiency.

#### MONITORING

REM<sup>™</sup> (Remote Elevator Monitoring) accumulates real-time information to accurately identify and correct most problems quickly. This optional, internetbased system takes the guesswork out of repairs and dramatically reduces service interruptions.



Patented Otis Gen2 belts replace conventional ropes

#### **MACHINE ROOMLESS** All equipment in the hoistway

GEARLESS MACHINE 50% smaller / more efficient

 BELTS
 20% lighter than ropes, lubricant free and up to 3 times longer lifetime

**PULSE** 24/7 belts monitoring

**REGEN DRIVE** Up to 75% more efficient than non-regenerative drives

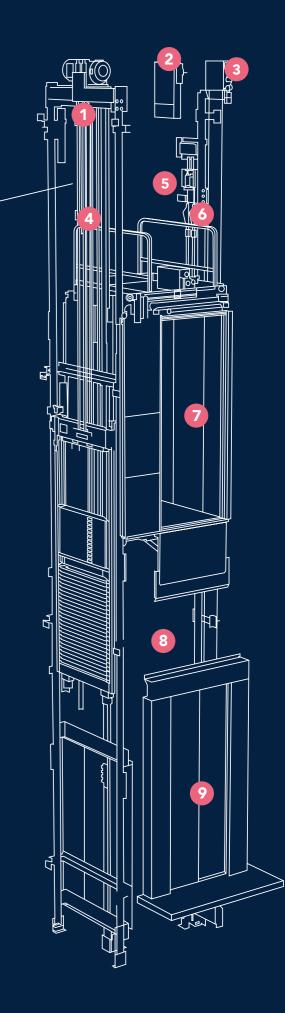
LED LIGHTING Up to 80% savings when combined

with standby features

STANDBY MODE Up to 50% savings on Gen2 elevator standby power

 8 RIDE QUALITY
 53 [dB(A)] In-car noise and 12 [milli-g] Vibrations x/y/z

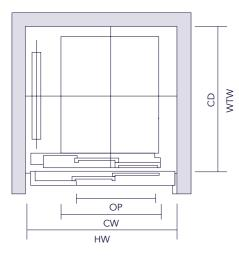
STOPPING ACCURACY +/- 3 mm



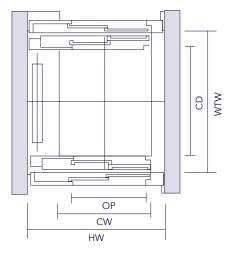
GEN2 LIFE

# **Technical specifications**

#### 1 TELESCOPING DOOR ENTRANCE




#### 2 TELESCOPING DOOR ENTRANCE



# HHO

VERTICAL SECTION



		Life	Li	Life Life		fe	Life				Life	Life			
	Switch		Switch		Switch		Switch		Sw	itch		1			
Duty Load			320	400		450/480		480/500		630		1000/1020			
Passenger capacity			4	5		6		6		8		13			
Speed (in m/s)			1	1	1 1		1	1		1 1.6		1	1	1.6	
Hoistway dimension (mm)	Width (HW) for Life Width (HW) for Switch (2)		1340 (TLD700)	1510 (TLD800) 1510 (TLD800) 1770 (CLD800)		1510 (tld800) 1600 (tld900)		1650 (TLD900) 1970 (CLD900)		1650 (TLD900) 1970 (CLD900)					
	Depth (WTW) (2)	1 entrance	1350	13	50	1500		1550		1650		2350			
		2 entrances	1470	1470		1620		1670		1770		2470			
Car dimension (mm)	Width (CW)		800	10	00	1000					1100				
	Depth (CD)		1100	11	00	1250		1300		1400			2100		
	Height (CH)		2100 2200	2100 2200	2200 2300	2100 2200	2200 2300	2100 2200	2200 2300	2100 2200	2200 2300	2300	2100 2200	2200 2300	2300
Door dimension (mm)	Opening height (OPH)		2000	2000	2100	2000	2100	2000	2100	2000	2100	2300	2000	2100	2300
	Opening width (OP)	Telescopic (TLD)	700	80 90		800		800 900			800 900				
		Center (CLD)	-	-	-			-	-						
Standard overhead / low-overhead option (1)			3500 (CH2100) 3600 (CH2200)									3700 (CH2100) / No LOH option 3800 (CH2200) / No LOH option			3700 (CH2100) / No LOH option 3800 (CH2200) / No LOH option
Standard pit (1)			1000								1400	1000		1400	
Maximum number	14 (7 for Switch option)								14 (No Switch option)						
Maximum rise (m)			28 to 50 depending on configurations												
Cars in group			Up to 3 (No Switch option)												
Car entrances		1 or 2 (opposite)													
Counterweight safeties			W or W/O								W/O	W or	W/O	W/O	
Standard power / Switch option (V)			380 - 400 - 415 / 220 (Switch option)								380 - 400 - 415 (no Switch option)				
Frequency (Hz)			50 to 60												

<sup>(1)</sup> Contact your local sales representative depending on configurations for detailed specifications <sup>(2)</sup> For deviations or for Switch product, please contact your local sales representative

## **Extraordinary customer experience**



#### A TRUSTED GLOBAL PARTNER

#### SALES SERVICES

For every project, you have a dedicated sales representative taking care of your project. Our team will be here to answer your questions from the start of your project until final hand-off.

#### FIELD SERVICES

Every project is unique. That's why you'll have a single field contact at Otis throughout the entirety of your project. They will help with coordination to make your project faster and more efficient.

#### A COMMITMENT TO EXCEPTIONAL SERVICE

#### OTIS REMOTE SERVICE

With this premium option, dedicated engineers remotely monitor your equipment data in real time to prevent or resolve any problems as they arise. This ensures fewer service calls, accelerates response time and helps to dramatically reduce elevator downtime.

#### **eSERVICE CUSTOMER PORTAL**

The eService customer portal provides 24/7 remote access to Otis systems, simplifying elevator management and monitoring. It allows users to view performance data, place service calls. The simple interface is compatible with computers, tablets and mobile operating systems.

GEN2 FAMILY

# Solutions in motion

The new Gen2 family of elevators blend convenience, style and performance to deliver a new passenger experience that adds value to any residential, commercial, hospitality, medical or industrial building.

To learn more about our comprehensive family of Gen2 elevators visit **www.otis.com** 

#### **GEN2 STREAM**

For demanding commercial and hospitality buildings, the Gen2 Stream elevator keeps passengers on the move.

#### GEN2 LIFE

The heart of residential and commercial buildings, the Gen2 Life elevator moves tenants seamlessly through their days.



#### **GEN2 HEALTHCARE**

Designed for hospitals and medical facilities, the Gen2 Healthcare elevator creates a comfortable environment that informs and soothes.

#### **GEN2 ROBUSTA**

In industrial settings, the Gen2 Robusta elevator reliably handles the transportation of materials, machinery and other forms of freight. Otis Elevator Company is the world's leading manufacturer and maintainer of elevators, escalators and moving walkways.

Founded more than 160 years ago by the inventor of the safety elevator, Otis offers products and services through its companies in more than 200 countries and territories, and maintains approximately 2 million elevators and escalators world-wide. Every day, Otis moves more than 2 billion people through the world's urban landscapes.

f OtisElevatorCo

- ♥ OtisElevatorCo
- OtisElevatorCompany

in company/otis\_elevators

